

Miniature Series 07 Pressure Relief Valve 1/8 " and 1/4 " Port Sizes

- Compact design
- Low torque, non-rising adjusting knob
- Helps protect compressed air systems from excessive air pressure buildup by venting air when pressure exceeds setting of the relief valve
- Snap action knob locks pressure setting when pushed in
- Can be factory preset
- Can be disassembled without the use of tools or removal from the air line



### **Technical Data**

Fluid: Compressed air

Operating temperature: -20° to +65°C (0° to +150°F) \* \* Air supply must be dry enough to avoid ice formation at temperatures below +2°C (+35°F).

# Gauge ports:

1/8" PTF with PTF main ports 1/8" ISO Rc with ISO Rc main ports 1/8" ISO Rc with ISO G main ports

### Materials:

Body: Zinc Bonnet: Acetal Valve seat: Polyphenylene Elastomers: Nitrile

### Ordering Information

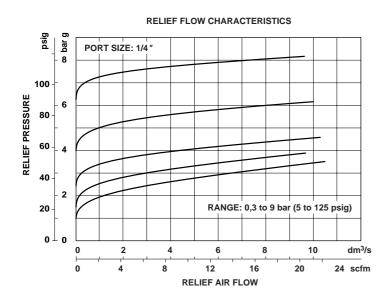
See Ordering Information on the following pages.

**ISO Symbol** 





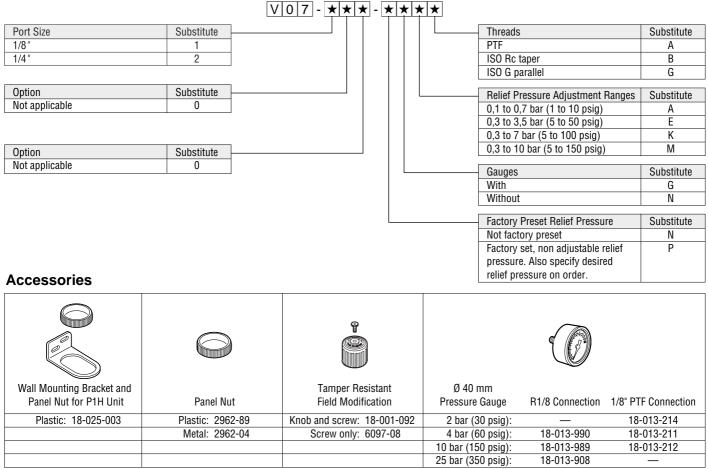
# **Typical Performance Characteristics**



**Ordering information.** Models listed include ISO G threads and 0,3 to 7 bar (5 to 100 psig) relief pressure adjustment range.

Port Size	Model Number	Weight kg (lbs)
G1/8	V07-100-NNLA	0,13 (0.28)
G1/4	V07-200-NNLA	0,13 (0.28)

### **Alternative Models**

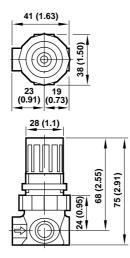


Our policy is one of continuous research and development.

We reserve the right to amend, without notice, the specifications given in this document.

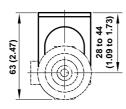
# **Dimensions mm (inches)**

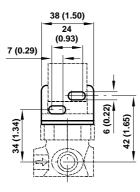
Panel mounting hole diameter 30 mm (1.19") Maximum panel thickness 0 to 6 mm (0 to 0.25")



# **Bracket Mounting**

Use 3 mm (1/8") screws to mount bracket to wall.





# Service Kits

Item	Туре	Part number
Service kits	Diaphragm and valve seat seal (V06 & V07)	3407-80
	Valve seat and valve seat seal	3439-11
	Diaphragm seat and seal	3407-19

# **Bracket Kit Reference**

Item	Part Number
All models	18-025-003



### Warning

These products are intended for use in industrial compressed air systems only. Do not use these products where *pressures* and *temperatures* can exceed those listed under '**Technical Data**'. Before using these products with fluids other than those specified, for non-industrial applications, life-support systems, or other applications not

within published specifications, consult NORGREN.

Through misuse, age, or malfunction, components used in fluid power systems can fail in various modes. The system designer is warned to consider the failure modes of all component parts used in fluid power systems and to provide adequate safeguards to prevent personal injury or damage to equipment in the event of such failure. System designers must provide a warning to end users in the system instructional manual if protection against a failure mode connect the adequate to receive the system of the system instructional manual is a system of the system of

cannot be adequately provided.

System designers and end users are cautioned to review specific warnings found in instruction sheets packed and shipped with these products.

Water vapor will pass through these units and will condense into liquid if air temperature drops in the downstream system. Install an air dryer if water condensation could have a detrimental effect on the application.