

Miniature Series 07 General Purpose Regulator 1/8" and 1/4" Port Sizes

- Compact design
- Full flow gauge ports
- Low torque, non-rising adjusting knob
- Snap action knob locks pressure setting when pushed in
- Standard relieving models allow reduction of outlet pressure even when the system is dead-ended
- Can be disassembled without the use of tools or removal from the air line



## **Technical Data**

Fluid: Compressed air

Maximum pressure: 20 bar (300 psig)

Operating temperature: -20° to +65°C (0° to +150°F)  $^{\star}$ 

\* Air supply must be dry enough to avoid ice formation at temperatures below +2°C (+35°F).

Typical flow at 10 bar (150 psig) inlet pressure, 6,3 bar (90 psig)

set pressure and a droop of 1 bar (15 psig) from set:

1/8" ports: 6,5 dm<sup>3</sup>/s (14 scfm) 1/4" ports: 7 dm<sup>3</sup>/s (15 scfm)

Gauge ports:

1/8" PTF with PTF main ports 1/8" ISO Rc with ISO Rc main ports 1/8" ISO Rc with ISO G main ports

Materials:

Body: Zinc Bonnet: Acetal Valve: Brass/nitrile Valve seat: Acetal Elastomers: Nitrile

## **Ordering Information**

See *Ordering Information* on the following pages.

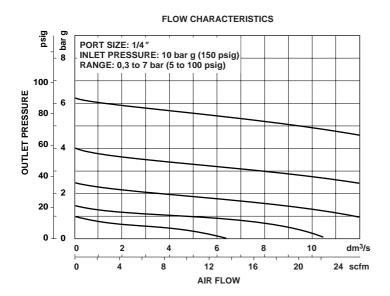
## **ISO Symbols**







# **Typical Performance Characteristics**

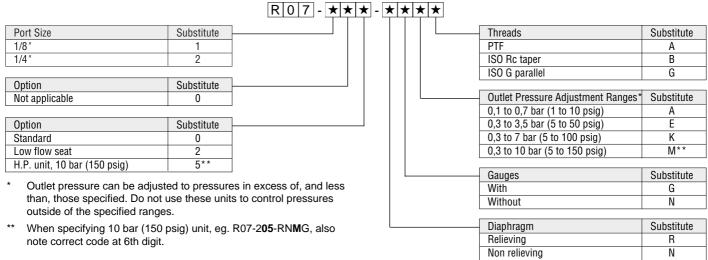


**Ordering Information.** Models listed include ISO G threads, relieving diaphragm, 0,3 to 7 bar (5 to 100 psig) outlet pressure adjustment range\* without gauge.

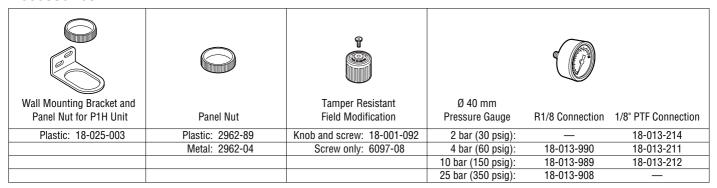
Port Size	Model Number	Flow† dm <sup>3</sup> /s (scfm)	Weight kg (lbs)
G1/8	R07-100-RNKG	6,5 (14)	0,19 (0.31)
G1/4	R07-200-RNKG	7 (15)	0,19 (0.31)

<sup>†</sup> Approximate flow at 7 bar (100 psig) inlet pressure, 6.3 bar (90 psig) set pressure and a droop of 1 bar (14.5 psig) from set.

## **Alternative Models**



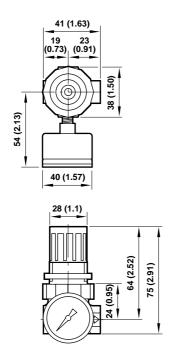
#### **Accessories**





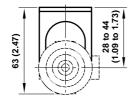
# **Dimensions mm (inches)**

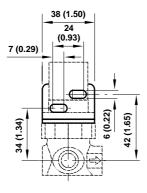
Panel mounting hole diameter 30 mm (1.19") Maximum panel thickness 0 to 6 mm (0 to 0.25")



# **Bracket Mounting**

Use 3 mm (1/8") screws to mount bracket to wall.





# **Bracket Kit Reference**

Item	Part Number
All models	18-025-003

# **Service Kits**

Item	Туре	Part number
Service kit	Relieving	3407-02
SCIVICE NIL	Non relieving	3407-01

Service kit includes slip ring, diaphragm, standard valve seat with o-ring, valve, valve spring.



# Warning

These products are intended for use in industrial compressed air systems only. Do not use these products where *pressures* and *temperatures* can exceed those listed under 'Technical Data'.

Before using these products with fluids other than those specified, for non-industrial applications, life-support systems, or other applications not within published specifications, consult NORGREN.

Through misuse, age, or malfunction, components used in fluid power systems can fail in various modes. The system designer is warned to consider the failure modes of all component parts used in fluid power systems and to provide adequate safeguards to prevent personal injury or damage to equipment in the event of such failure.

System designers must provide a warning to end users in the system instructional manual if protection against a failure mode

cannot be adequately provided.

System designers and end users are cautioned to review specific warnings found in instruction sheets packed and shipped with these

products.

Water vapor will pass through these units and will condense into liquid if air temperature drops in the downstream system. Install an air dryer if water condensation could have a detrimental effect on the application.